

## 1N5391 THRU 1N5399

## GENERAL PURPOSE SILICON RECTIFIER

Reverse Voltage - 50 to 1000 Volts Forward Current - 1.5Amperes

## FEATURES

◆ The plastic package carries Underwriters Laboratory

Flammability Classification 94V-0

- ◆Construction utilizes void-free molded plastic technique
- ◆Low reverse leakage
- ◆High forward surge current capability
- ◆High temperature soldering guaranteed:

250°C/10 seconds,0.375"(9.5mm) lead length,

5 lbs. (2.3kg) tension

## Mechanical Data

◆Case: JEDEC DO-15 molded plastic body

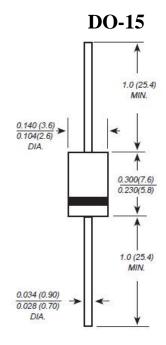
◆Terminals: Plated axial leads, solderable per

MIL-STD-750, Method 2026

◆Polarity: Color band denotes cathode end

◆Mounting position: Any

♦ Weight: 0.014 ounce, 0.40 grams



**Dimensions in inches and (millimeters)** 

## MAXIMUM RATINGS AND ELECTRICAL CHARACTERISTICS

Rating at 25°C ambient temperature unless otherwise specified.

Single phase, half wave, 60Hz, resistive or inductive load. For capacitive load, derate current by 20%

PARAMETER	SYMBOL	1N 5391	1N 5392	1N 5393	1N 5394	1N 5395	1N 5396	1N 5397	1N 5398	1N 5399	UNIT
Maximum Repetitive Peak Reverse	$V_{\text{RRM}}$	50	100	200	300	400	500	600	800	1000	VOLTS
Voltage											
Maximum RMS Voltage	$V_{\text{RMS}}$	35	70	140	210	280	350	420	560	700	VOLTS
Maximum DC Blocking Voltage	$V_{ m DC}$	50	100	200	300	400	500	600	800	1000	VOLTS
Maximum average forward rectified current 0.375"(9.5mm) lead length at $T_A=75$ °C	I(AV)	1.5									Amp
Peak Forward Surge Current 8.3ms single half sine-wave superimposed on rated load (JEDEC Method)	Ifsm	50.0									Amps
Maximum instantaneous forward voltage at 1.0A	$V_{\rm F}$	1.4									VOLTS
Maximum DC Reverse Current $T_A = 25^{\circ}C$ at Rated DC blocking voltage $T_A = 100^{\circ}C$	Ir	5.0 100.0									uA
Typical Junction Capacitance (Note 1)	$C_{J}$	20.0									pF
Typical Thermal Resistance (Note 2)	R <sub>0</sub> JA	50.0									°C/W
Operating junction and storage temperature range	$T_J$ , $T$ stg	-65 to +150									$^{\circ}$

Note: 1. Measured at 1MHz and applied reverse voltage of 4.0V D.C.

2. Thermal resistance from junction to ambient at 0.375"(9.5mm)lead length, P.C.B. mounted

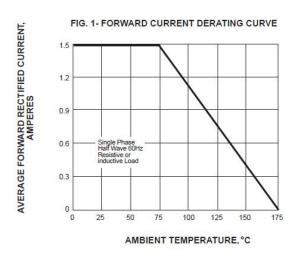


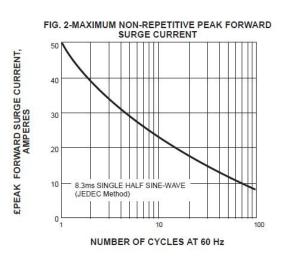
# 1N5391 THRU 1N5399

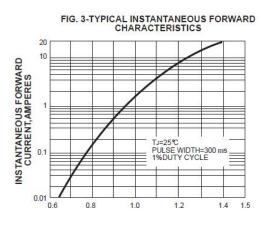
## GENERAL PURPOSE SILICON RECTIFIER

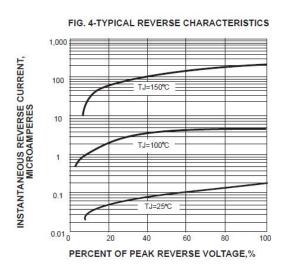
Reverse Voltage - 50 to 1000 Volts Forward Current - 1.5Amperes

## RATING AND CHARACTERISTIC CURVES 1N5391 THRU 1N5399

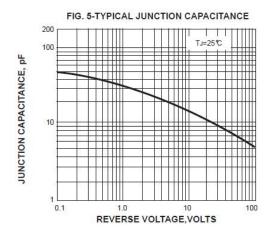


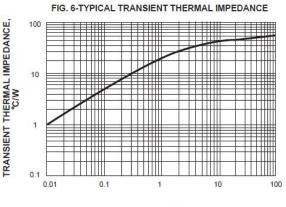












t.PULSE DURATION.sec.

Note: Specifications are subject to change without notice. For more detail and update, please visit our website.