

Voltage regulator diodes Rev. 5 — 26 January 2011

Product data sheet

1. Product profile

1.1 General description

Low-power voltage regulator diodes in small hermetically sealed glass SOD80C Surface-Mounted Device (SMD) packages. The diodes are available in the normalized E24 ± 2 % (BZV55-B) and approximately ± 5 % (BZV55-C) tolerance range. The series consists of 37 types with nominal working voltages from 2.4 V to 75 V.

1.2 Features and benefits

- Non-repetitive peak reverse power dissipation: ≤ 40 W
- Total power dissipation: ≤ 500 mW
- Two tolerance series: ±2 % and ±5 %
- Wide working voltage range: nominal 2.4 V to 75 V (E24 range)
- Low differential resistance
- Small hermetically sealed glass SMD package

1.3 Applications

General regulation functions

1.4 Quick reference data

Table 1. Quick reference data

Symbol	Parameter	Conditions	Min	Тур	Max	Unit
V _F	forward voltage	I _F = 10 mA	-	-	0.9	V
P _{ZSM}	non-repetitive peak reverse power dissipation		<u>[1]</u> -	-	40	W

[1] $t_p = 100 \ \mu s$; square wave; $T_j = 25 \ ^\circ C$ prior to surge

2. Pinning information

Table 2.	Pinning			
Pin	Description	Simplified outline	Graphic symbol	
1	cathode	[1]		
2	anode	k	1 2 006aaa152	

[1] The marking band indicates the cathode.

nexperia

Voltage regulator diodes

3. Ordering information

Type number	Package	Package							
	Name	Description	Version						
BZV55-B2V4 to BZV55-C75[1]	-	hermetically sealed glass surface-mounted package; 2 connectors	SOD80C						

[1] The series consists of 74 types with nominal working voltages from 2.4 V to 75 V.

4. Marking

Table 4. Marking codes	
Type number	Marking code
BZV55-B2V4 to BZV55-C75	marking band

5. Limiting values

Table 5. Limiting values

In accordance with the Absolute Maximum Rating System (IEC 60134).

		0, (,		
Symbol	Parameter	Conditions	Min	Max	Unit
I _F	forward current		-	250	mA
I _{ZSM}	non-repetitive peak reverse current		<u>[1]</u> -	see <u>Table 8</u> and <u>9</u>	
P _{ZSM}	non-repetitive peak reverse power dissipation		<u>[1]</u> -	40	W
P _{tot}	total power dissipation	$T_{amb} \le 50 \ ^{\circ}C$	[2] _	400	mW
		$T_{tp} \le 50 \ ^{\circ}C$	[2] _	500	mW
T _{stg}	storage temperature		-65	+200	°C
Tj	junction temperature		-65	+200	°C

[1] $t_p = 100 \ \mu s$; square wave; $T_j = 25 \ ^\circ C$ prior to surge

[2] Device mounted on a ceramic substrate of $10 \times 10 \times 0.6$ mm.

6. Thermal characteristics

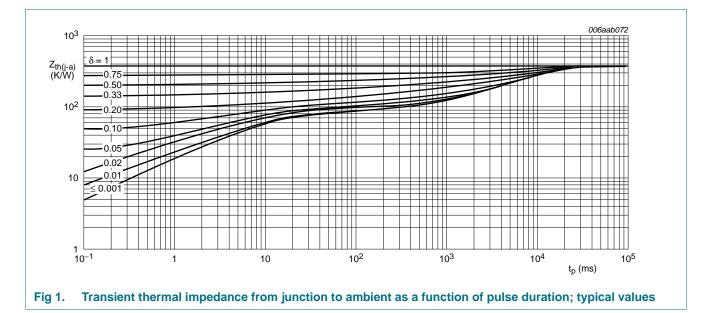
Table 6.	Thermal characteristics					
Symbol	Parameter	Conditions	Min	Тур	Max	Unit
R _{th(j-a)}	thermal resistance from junction to ambient	in free air	<u>[1]</u> -	-	380	K/W
R _{th(j-sp)}	thermal resistance from junction to solder point		-	-	300	K/W

[1] Device mounted on a ceramic substrate of $10 \times 10 \times 0.6$ mm.

Nexperia

BZV55 series

Voltage regulator diodes



7. Characteristics

Table 7.Characteristics

 $T_i = 25 \ ^{\circ}C$ unless otherwise specified.

Symbol	Parameter	Conditions	Min	Тур	Max	Unit
V _F	forward voltage	I _F = 10 mA	-	-	0.9	V
I _R	reverse current					
	BZV55-B/C2V4	$V_R = 1 V$	-	-	50	μA
	BZV55-B/C2V7	$V_R = 1 V$	-	-	20	μA
	BZV55-B/C3V0	$V_R = 1 V$	-	-	10	μA
	BZV55-B/C3V3	$V_R = 1 V$	-	-	5	μA
	BZV55-B/C3V6	$V_R = 1 V$	-	-	5	μA
	BZV55-B/C3V9	$V_R = 1 V$	-	-	3	μA
	BZV55-B/C4V3	$V_R = 1 V$	-	-	3	μA
	BZV55-B/C4V7	$V_R = 2 V$	-	-	3	μA
	BZV55-B/C5V1	$V_R = 2 V$	-	-	2	μA
	BZV55-B/C5V6	$V_R = 2 V$	-	-	1	μA
	BZV55-B/C6V2	$V_R = 4 V$	-	-	3	μA
	BZV55-B/C6V8	$V_R = 4 V$	-	-	2	μA
	BZV55-B/C7V5	$V_R = 5 V$	-	-	1	μA
	BZV55-B/C8V2	$V_R = 5 V$	-	-	700	nA
	BZV55-B/C9V1	$V_R = 6 V$	-	-	500	nA
	BZV55-B/C10	$V_R = 7 V$	-	-	200	nA
	BZV55-B/C11	$V_R = 8 V$	-	-	100	nA
	BZV55-B/C12	V _R = 8 V	-	-	100	nA
	BZV55-B/C13	V _R = 8 V	-	-	100	nA
	BZV55-B/C15 to BZV55-B/C75	$V_R = 0.7 V_{Z(nom)}$	-	-	50	nA

Voltage regulator diodes

$T_j = 25 \%$ BZV55- xxx	Sel	Working voltage		Diffe r _{dif} (⊆	rential r 2)	esistar	nce	Temp coeffi	erature cient		Diode capacitance	Non-repetitive peak reverse		
		V _Z (V)						S _Z (m	V/K)		C _d (pF)[1]			
		I _Z = 5	mA	I _Z = 1	mA	I _Z = 5	mA	I _Z = 5	mA			I _{ZSM} (A)[2]		
		Min	Max	Тур	Max	Тур	Max	Min	Тур	Max	Max	Max		
2V4	В	2.35	2.45	275	600	70	100	-3.5	-1.6	0	450	6.0		
	С	2.2	2.6											
2V7	В	2.65	2.75	300	600	75	100	-3.5	-2.0	0	450	6.0		
	С	2.5	2.9											
3V0	B 2.94 3.06	3.06	325	600	80	95	-3.5	-2.1	0	450	6.0			
	С	2.8	3.2											
3V3	В	3.23	3.37	350	600	85	95	-3.5	-2.4	0	450	6.0		
	С	3.1	3.5											
3V6	В	3.53	3.67	375	600	85	90	-3.5	-2.4	0	450	6.0		
	С	3.4	3.8											
3V9	В	3.82	3.98	400	600	85	90	-3.5	-2.5	0	450	6.0		
	С	3.7	4.1											
4V3	В	4.21	4.39	410	600	80	90	-3.5	-2.5	0	450	6.0		
	С	4.0	4.6											
4V7	В	4.61	4.79	425	500	50	80	-3.5	-1.4	0.2	300	6.0		
	С	4.4	5.0											
5V1	В	5.0	5.2	400 48	480	40	60	-2.7	-0.8	1.2	300	6.0		
	С	4.8	5.4											
5V6	B 5.49 5.71 8	80	400	15	40	-2.0	1.2	2.5	300	6.0				
	С	5.2	6.0											
6V2	В	6.08 6.32 40	40	40	40	6.32 40	150	6	10	0.4	2.3	3.7	200	6.0
	С	5.8	6.6											
6V8	В	6.66	6.94	30	80	6	15	1.2	3.0	4.5	200	6.0		
	С	6.4	7.2											
7V5	В	7.35	7.65	30	80	6	15	2.5	4.0	5.3	150	4.0		
	С	7.0	7.9											
8V2	В	8.04	8.36	40	80	6	15	3.2	4.6	6.2	150	4.0		
	С	7.7	8.7											
9V1	В	8.92	9.28	40	100	6	15	3.8	5.5	7.0	150	3.0		
	С	8.5	9.6											
10	В	9.8	10.2	50	150	8	20	4.5	6.4	8.0	90	3.0		
	С	9.4	10.6											
11	В	10.8	11.2	50	150	10	20	5.4	7.4	9.0	85	2.5		
	С	10.4	11.6											
12	В	11.8	12.2	50	150	10	25	6.0	8.4	10.0	85	2.5		
	С	11.4	12.7											

Table 8.Characteristics per type; BZV55-B2V4 to BZV55-C24 $T_i = 25$ °C unless otherwise specified.

BZV55_SER Product data sheet

Voltage regulator diodes

BZV55- xxx	Sel		$\begin{array}{llllllllllllllllllllllllllllllllllll$			Diode capacitance C _d (pF) ^[1]	Non-repetitive peak reverse current					
		l _Z = 5 r	nA	I _Z = 1	mA	I _Z = 5	mA	I _Z = 5	mA			I _{ZSM} (A)[2]
		Min	Max	Тур	Max	Тур	Max	Min	Тур	Max	Мах	Мах
13	В	B 12.7 13.3 50 170 10 30 7.0 9.4 11	11.0	80	2.5							
	С	12.4	14.1									
15		15.3	50	200	0 10	30	9.2	11.4	1.4 13.0	75	2.0	
		13.8	15.6									
16	B 15.7 16.3	16.3	50 20	200	10	40	10.4	12.4	14.0	75	1.5	
	С	15.3	17.1		_							
18	В	17.6	18.4	50	225	10	10 45	45 12.4	12.4 14.4 16.	16.0	6.0 70	1.5
	С	16.8	19.1									
20	В	19.6	20.4	60	225	15	55	12.3	15.6	18.0	60	1.5
	С	18.8	21.2									
22	В	21.6	22.4	60	250	20	55	14.1	17.6	20.0	60	1.25
	С	20.8	23.3									
24	В	23.5	24.5	60	250	25	70	15.9	19.6	.6 22.0	55	1.25
	С	22.8	25.6									

Table 8. Characteristics per type; BZV55-B2V4 to BZV55-C24 ...continued

[1] $f = 1 \text{ MHz}; V_R = 0 \text{ V}$

[2] $t_p = 100 \ \mu s$; square wave; $T_j = 25 \ ^{\circ}C$ prior to surge

Voltage regulator diodes

BZV55- xxx			Working voltage V _Z (V)		Differential resistance r _{dif} (Ω)			Temp coeffi S _Z (m			Diode capacitance C _d (pF) <u>^[1]</u>	Non-repetitive peak reverse current			
		I _Z = 2	mA	I _Z = 0	.5 mA	I _Z = 2	mA	I _Z = 2	mA			I _{ZSM} (A) ^[2]			
		Min	Max	Тур	Max	Тур	Max	Min	Тур	Max	Max	Max			
27	В	26.5	27.5	65	300	25	80	18.0	22.7	25.3	50	1.0			
	С	25.1	28.9												
30	В	29.4	30.6	70	70 300 30	30	80	20.6 2	25.7	29.4	50	1.0			
	С	28.0	32.0												
33	В	32.3	33.7	75	75 325	35	80	23.3	28.7	33.4	45	0.9			
	С	31.0	35.0												
36	B 35.3 36.7	80	350	35	90	26.0	31.8	37.4	7.4 45	0.8					
	С	34.0	38.0												
39	В	38.2	39.8	80 350	350	40	130	28.7	34.8	41.2	45	0.7			
	С	37.0	41.0												
43	В	42.1	43.9	85 375	85 375	45	150	31.4	38.8	46.6	40	0.6			
	С	40.0	46.0												
47	В	46.1	47.9	85	375	50	0 170 35.0 42.9 51.8	40 0.5	0.5						
	С	44.0	50.0												
51	В	50.0	52.0	90	400	60	180	38.6	46.9	57.2	40	0.4			
	С	48.0	54.0												
56	В	54.9	57.1	100	425	70	200	42.2	52.0	63.8	40	0.3			
	С	52.0	60.0												
62	В	60.8	63.2	120	450	80	215	58.8	64.4	71.6	35	0.3			
	С	58.0	66.0												
68	В	66.6	69.4	150	475	90	240	65.6	71.7	79.8	35	0.25			
	С	64.0	72.0												
75	В	73.5	76.5	170	500	95	255	73.4	80.2	88.6	35	0.2			
(С	70.0	79.0												

Table 9. Characteristics per type; BZV55-B27 to BZV55-C75

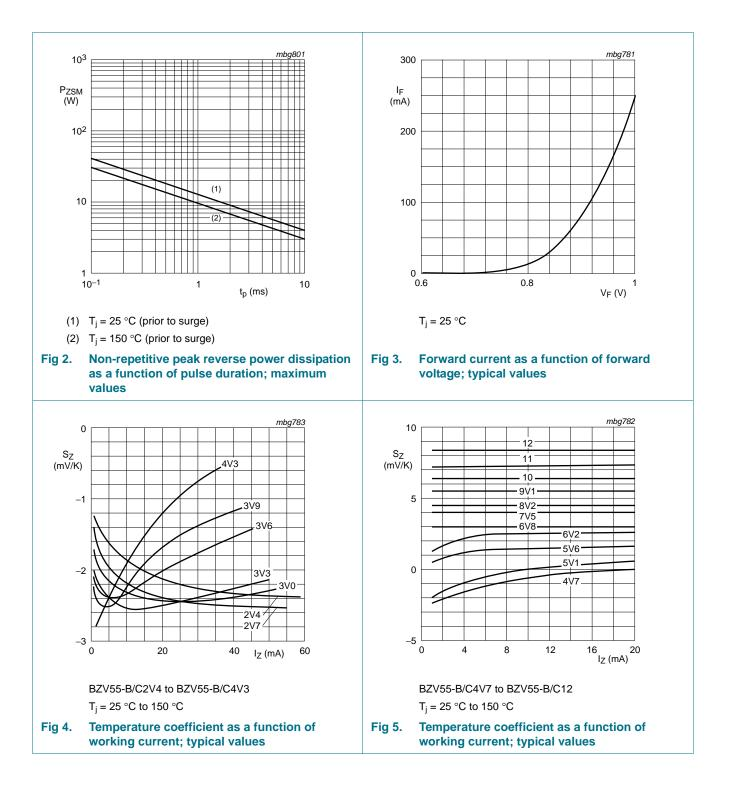
 $[1] \quad f=1 \text{ MHz}; \text{ } \text{V}_{\text{R}}=0 \text{ } \text{V}$

[2] $t_p = 100 \ \mu s$; square wave; $T_j = 25 \ ^\circ C$ prior to surge

Nexperia

BZV55 series

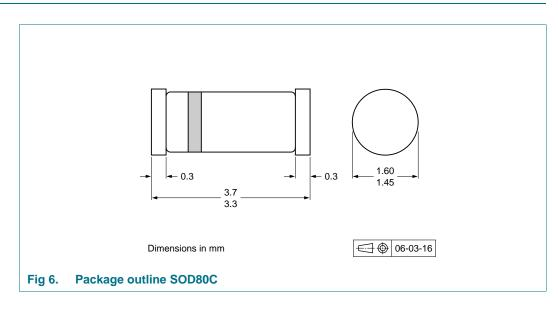
Voltage regulator diodes



Rev. 5 — 26 January 2011

Voltage regulator diodes

8. Package outline



9. Packing information

Table 10. Packing methods

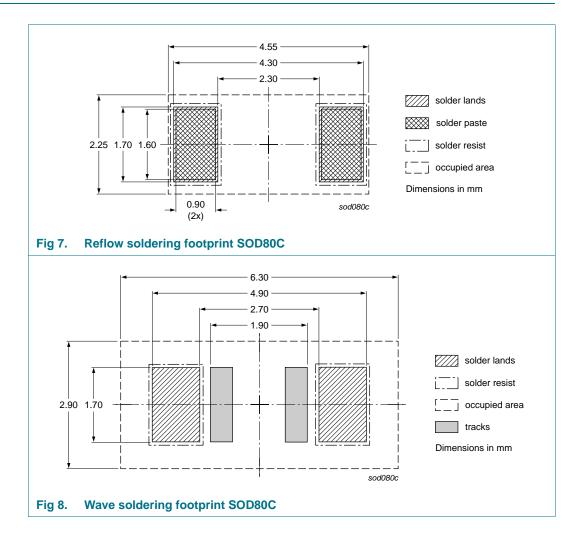
The indicated -xxx are the last three digits of the 12NC ordering code.[1]

Type number	ype number Package Description		Packing	quantity
			2500	10000
BZV55-B2V4 to BZV55-C75	SOD80C	4 mm pitch, 8 mm tape and reel	-115	-135

[1] For further information and the availability of packing methods, see Section 13.

Voltage regulator diodes

10. Soldering



Voltage regulator diodes

11. Revision history

Table 11. Revision history

Document ID	Release date	Data sheet status	Change notice	Supersedes
BZV55_SER v.5	20110126	Product data sheet	-	BZV55_SER v.4
Modifications:	 Table 6 "Therr Figure 6: superior 	<u>rking"</u> : updated <u>mal characteristics"</u> : change erseded by minimized outlir egal information": updated	3 , 3 , 7 ,	
BZV55_SER v.4	20070719	Product data sheet	CPCN200508022F	BZV55 v.3
BZV55 v.3	20020228	Product specification	-	BZV55 v.2
BZV55 v.2	19990521	Product specification	-	BZV55 v.1
BZV55 v.1	19960426	Product specification	-	-

12. Legal information

12.1 Data sheet status

Document status[1][2]	Product status ^[3]	Definition
Objective [short] data sheet	Development	This document contains data from the objective specification for product development.
Preliminary [short] data sheet	Qualification	This document contains data from the preliminary specification.
Product [short] data sheet	Production	This document contains the product specification.

[1] Please consult the most recently issued document before initiating or completing a design.

[2] The term 'short data sheet' is explained in section "Definitions".

[3] The product status of device(s) described in this document may have changed since this document was published and may differ in case of multiple devices. The latest product status information is available on the Internet at URL http://www.nexperia.com.

12.2 Definitions

Draft — The document is a draft version only. The content is still under internal review and subject to formal approval, which may result in modifications or additions. Nexperia does not give any

representations or warranties as to the accuracy or completeness of information included herein and shall have no liability for the consequences of use of such information.

Short data sheet — A short data sheet is an extract from a full data sheet with the same product type number(s) and title. A short data sheet is intended for quick reference only and should not be relied upon to contain detailed and full information. For detailed and full information see the relevant full data sheet, which is available on request via the local Nexperia sales office. In case of any inconsistency or conflict with the short data sheet, the full data sheet shall prevail.

Product specification — The information and data provided in a Product data sheet shall define the specification of the product as agreed between Nexperia and its customer, unless Nexperia and

customer have explicitly agreed otherwise in writing. In no event however, shall an agreement be valid in which the Nexperia product is deemed to offer functions and qualities beyond those described in the Product data sheet.

12.3 Disclaimers

Limited warranty and liability — Information in this document is believed to be accurate and reliable. However, Nexperia does not give any representations or warranties, expressed or implied, as to the accuracy or completeness of such information and shall have no liability for the consequences of use of such information.

In no event shall Nexperia be liable for any indirect, incidental, punitive, special or consequential damages (including - without limitation - lost profits, lost savings, business interruption, costs related to the removal or replacement of any products or rework charges) whether or not such damages are based on tort (including negligence), warranty, breach of contract or any other legal theory.

Notwithstanding any damages that customer might incur for any reason whatsoever, Nexperia's aggregate and cumulative liability towards customer for the products described herein shall be limited in accordance with the *Terms and conditions of commercial sale* of Nexperia.

Right to make changes — Nexperia reserves the right to make changes to information published in this document, including without limitation specifications and product descriptions, at any time and without notice. This document supersedes and replaces all information supplied prior to the publication hereof.

Suitability for use — Nexperia products are not designed, authorized or warranted to be suitable for use in life support, life-critical or safety-critical systems or equipment, nor in applications where failure or malfunction of a Nexperia product can reasonably be expected to result in personal injury, death or severe property or environmental damage. Nexperia accepts no liability for inclusion and/or use of Nexperia products in such equipment or applications and therefore such inclusion and/or use is at the customer's own risk.

Applications — Applications that are described herein for any of these products are for illustrative purposes only. Nexperia makes no representation or warranty that such applications will be suitable for the specified use without further testing or modification.

Customers are responsible for the design and operation of their applications and products using Nexperia products, and Nexperia accepts no liability for any assistance with applications or customer product design. It is customer's sole responsibility to determine whether the Nexperia product is suitable and fit for the customer's applications and products planned, as well as for the planned application and use of customer's third party customer(s). Customers should provide appropriate design and operating safeguards to minimize the risks associated with their applications and products.

Nexperia does not accept any liability related to any default, damage, costs or problem which is based on any weakness or default in the customer's applications or products, or the application or use by customer's third party customer(s). Customer is responsible for doing all necessary testing for the customer's applications and products using Nexperia products in order to avoid a default of the applications and the products or of the application or use by customer's third party customer(s). Nexperia does not accept any liability in this respect.

Limiting values — Stress above one or more limiting values (as defined in the Absolute Maximum Ratings System of IEC 60134) will cause permanent damage to the device. Limiting values are stress ratings only and (proper) operation of the device at these or any other conditions above those given in the Recommended operating conditions section (if present) or the Characteristics sections of this document is not warranted. Constant or repeated exposure to limiting values will permanently and irreversibly affect the quality and reliability of the device.

Terms and conditions of commercial sale - Nexperia

products are sold subject to the general terms and conditions of commercial sale, as published at http://www.nexperia.com/profile/terms, unless otherwise agreed in a valid written individual agreement. In case an individual agreement is concluded only the terms and conditions of the respective agreement shall apply. Nexperia hereby expressly objects to applying the customer's general terms and conditions with regard to the purchase of Nexperia products by customer.

No offer to sell or license — Nothing in this document may be interpreted or construed as an offer to sell products that is open for acceptance or the grant, conveyance or implication of any license under any copyrights, patents or other industrial or intellectual property rights.

Export control — This document as well as the item(s) described herein may be subject to export control regulations. Export might require a prior authorization from national authorities.

All information provided in this document is subject to legal disclaimers.

BZV55 SER

Voltage regulator diodes

Quick reference data — The Quick reference data is an extract of the product data given in the Limiting values and Characteristics sections of this document, and as such is not complete, exhaustive or legally binding.

Non-automotive qualified products — Unless this data sheet expressly states that this specific Nexperia product is automotive qualified, the product is not suitable for automotive use. It is neither qualified nor tested in accordance with automotive testing or application requirements. Nexperia accepts no liability for inclusion and/or use of

non-automotive qualified products in automotive equipment or applications.

In the event that customer uses the product for design-in and use in automotive applications to automotive specifications and standards, customer (a) shall use the product without Nexperia's warranty of the product for such automotive applications, use and specifications, and (b) whenever customer uses the product for automotive applications beyond Nexperia's specifications such use shall be solely at customer's own risk, and (c) customer fully indemnifies Nexperia for any liability, damages or failed product claims resulting from customer design and use of the product for automotive applications beyond Nexperia's standard warranty and Nexperia's product specifications.

12.4 Trademarks

Notice: All referenced brands, product names, service names and trademarks are the property of their respective owners.

13. Contact information

For more information, please visit: http://www.nexperia.com

For sales office addresses, please send an email to: salesaddresses@nexperia.com

14. Contents

1	Product profile 1
1.1	General description 1
1.2	Features and benefits 1
1.3	Applications 1
1.4	Quick reference data 1
2	Pinning information 1
3	Ordering information 2
4	Marking 2
5	Limiting values 2
6	Thermal characteristics 2
7	Characteristics 3
8	Package outline 8
9	Packing information 8
10	Soldering 9
11	Revision history 10
12	Legal information 11
12.1	Data sheet status 11
12.2	Definitions 11
12.3	Disclaimers
12.4	Trademarks 12
13	Contact information 12
14	Contents 13

Mouser Electronics

Authorized Distributor

Click to View Pricing, Inventory, Delivery & Lifecycle Information:

Nexperia:

BZV55-B10,115 BZV55-B11,135 BZV55-B11,115 BZV55-B12,135 BZV55-B12,115 BZV55-B13,115 BZV55-B15,115 BZV55-B16,115 BZV55-B18,115 BZV55-B20,135 BZV55-B20,115 BZV55-B22,135 BZV55-B22,115 BZV55-B24,115 BZV55-B27,115 BZV55-B2V4,115 BZV55-B2V7,115 BZV55-B30,115 BZV55-B33,115 BZV55-B36,115 BZV55-B39,115 BZV55-B3V0,115 BZV55-B3V3,115 BZV55-B3V6,115 BZV55-B3V9,115 BZV55-B43,115 BZV55-B47,115 BZV55-B4V3,115 BZV55-B4V7,135 BZV55-B4V7,115 BZV55-B51,115 BZV55-B56,115 BZV55-B5V1,135 BZV55-B5V1,115 BZV55-B5V6,135 BZV55-B5V6,115 BZV55-B62,115 BZV55-B68,135 BZV55-B68,115 BZV55-B6V2,115 BZV55-B6V8,115 BZV55-B75,115 BZV55-B7V5,135 BZV55-B7V5,115 BZV55-B8V2,135 BZV55-B8V2,115 BZV55-B9V1,115 BZV55-C10,135 BZV55-C10,115 BZV55-C11,135 BZV55-C11,115 BZV55-C12,135 BZV55-C12,115 BZV55-C13,135 BZV55-C13,115 BZV55-C15,135 BZV55-C15,115 BZV55-C16,135 BZV55-C16,115 BZV55-C18,135 BZV55-C18,115 BZV55-C20,135 BZV55-C20,115 BZV55-C22,135 BZV55-C22,115 BZV55-C24,135 BZV55-C24,115 BZV55-C27,135 BZV55-C27,115 BZV55-C2V4,135 BZV55-C2V4,115 BZV55-C2V7,135 BZV55-C2V7,115 BZV55-C30,135 BZV55-C30,115 BZV55-C33,135 BZV55-C33,115 BZV55-C36,115 BZV55-C39,115 BZV55-C3V0,135 BZV55-C3V0,115 BZV55-C3V3,135 BZV55-C3V3,115 BZV55-C3V6,115 BZV55-C3V9,115 BZV55-C43,135 BZV55-C43,115 BZV55-C47,115 BZV55-C4V3,135 BZV55-C4V3,115 BZV55-C4V7,135 BZV55-C4V7,115 BZV55-C51,135 BZV55-C51,115 BZV55-C56,115 BZV55-C5V1,135 BZV55-C5V1,115 BZV55-C5V6,135 BZV55-C5V6,115 BZV55-C62,135